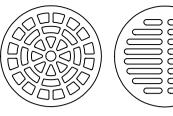
90mm x 50mm WATER SEAL HIGH PERFORMANCE SHOWER TRAP

Installation Instructions For: ST90CPB-P-HP ST90CPB-S-HP

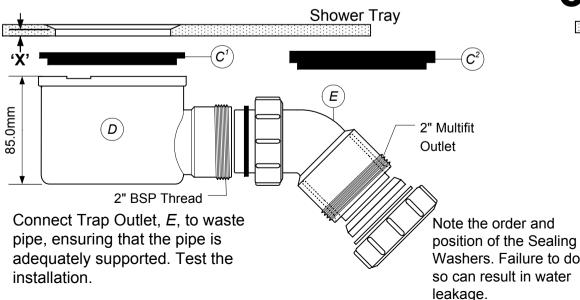


Petal Grid **Slotted Grid**

The Trap provides a flow rate of 50 litres per minute when tested in accordance with EN274-2:2002. The flow rate can be seriously impaired if an adequate fall is not maintained throughout the length of the waste pipe.

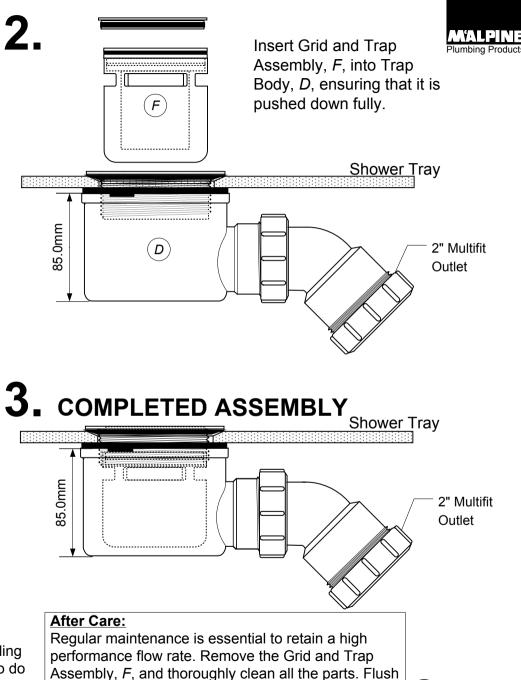
In order to maintain a high performance flow rate, two sealing washers are supplied. If the thickness of the waste outlet hole, 'X' measures over 6mm, the thinner washer, C^1 , should be used. If less than 6mm, use the thicker washer, C^2 .

> Install Trap into shower tray by assembling parts A, B, C, D & E as illustrated, using tool provided to tighten Waste, A, into Trap Body, D.



A)

B



through the Trap Body with clean water and carefully

replace the parts.

C)McALPINE

10/04/2009